

MATTHEW P. DENN ATTORNEY GENERAL

# DEPARTMENT OF JUSTICE NEW CASTLE COUNTY 820 NORTH FRENCH STREET WILMINGTON, DELAWARE 19801

FAX (302) 577-6630 CRIMINAL DIVISION (302) 577-8500 FAX (302) 577-2496 FRAUD DIVISION (302) 577-8600 FAX (302) 577-6499

CIVIL DIVISION (302) 577-8400

June 30, 2017

The Honorable Jan R. Jurden Superior Court 500 N. King Street Wilmington, DE 19801

The Honorable David B. McBride Legislative Hall P.O. Box 1401 Dover, DE 19903

The Honorable Peter C. Schwartzkopf Legislative Hall P.O. Box 1401 Dover, DE 19903

RE: Foreclosure Filing Data – 1<sup>st</sup> Quarter 2017

Dear President Judge Jurden, President Pro Tempore McBride and Speaker Schwartzkopf:

As the delegatee of the Superior Court under 10 *Del. C.* § 5062C(t), the Department of Justice is required to periodically report relevant statistics about the proceedings of the Mediation Program. This letter serves as the First Quarter Report for 2017.

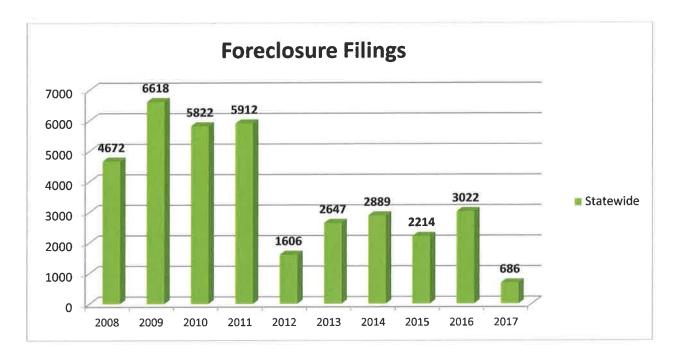
#### 1. Statistical Snap Shot

As of March 31, 2017, 8,534 eligible foreclosure actions have been filed since the Mediation Program went into effect on January 19, 2012. A more detailed overview of foreclosure statistics can be found below, as well as on the Mediation Program website at: <a href="http://attorneygeneral.delaware.gov/fraud/cpu/automediation.shtml">http://attorneygeneral.delaware.gov/fraud/cpu/automediation.shtml</a>

The following chart demonstrates the number of foreclosure actions<sup>1</sup> filed statewide in the calendar years indicated.

<sup>&</sup>lt;sup>1</sup> This data is compiled through March 31, 2017. These figures include *scire facias* actions and, as of January 19, 2012, mediation-eligible *scire facias* actions. Additional information by county and case type is available on the Department of Justice's website: <a href="http://attorneygeneral.delaware.gov/fraud/cpu/automediation.shtml">http://attorneygeneral.delaware.gov/fraud/cpu/automediation.shtml</a>

Hon. Jan R. Jurden Hon. David B. McBride Hon. Peter C. Schwartzkopf June 30, 2017 Page 2 of 8



## 2. Foreclosure Filings Since Inception of the Mediation Program

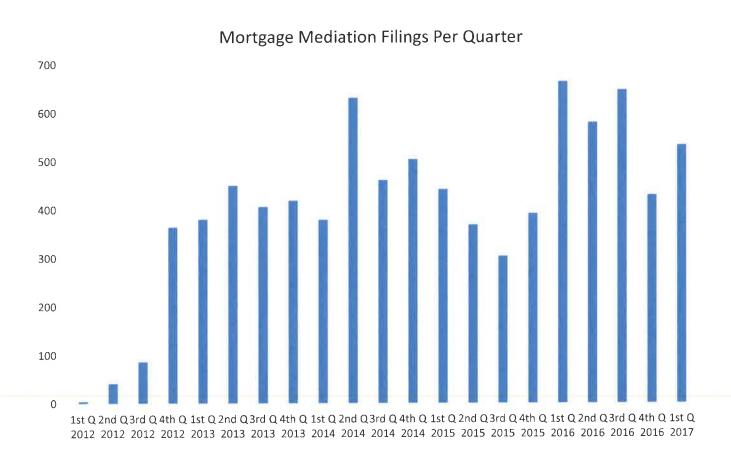
Between January 19, 2012 and March 31, 2017, there have been a total of 12,924 foreclosure filings statewide with 8,534 of those cases, or 66.03%, eligible for the Mediation Program. Beginning in 2013 and continuing through third quarter 2014, there was a noticeable increase in mediation-eligible cases commenced in the Superior Court. In 2015, there were an average of 377 filings per quarter. 2016 saw a large increase in the number of filings with 665 mediation eligible filings in the first quarter. 2016 surpassed 2014 with the highest number of mediation eligible foreclosure filings since the inception of the program. There were 2,325 mediation-eligible filings in 2016. The number of filings in 2017 has stabilized with 535 filings in the First Quarter this year.

The filing numbers for 2016 were markedly higher than any previous year. The major upheavals within the foreclosure law firms in Delaware beginning in second quarter 2015, most notably the sudden closure of Butler & Hosch and the retirement of Robert Aulgur, Esq. of Whittington & Aulgur may have artificially reduced the number of filings for part of 2015 and partially led to the increased number of filings in 2016.

 $<sup>^2</sup>$  Historically, the percentage of mediation-eligible foreclosure actions in Superior Court have been as follows: Q2 2012 - 16%; Q3 2012 - 24%; Q4 2012 - 38.6%; Q1 2013 - 63.3%; Q2 2013 - 69.2%; Q3 2013 - 63.9%; Q4 2013 - 59.7%; Q1 2014 - 65.29%; Q2 2014 - 71.66%; Q3 2014 - 68.96%; Q4 2014 - 67.02%; Q1 2015 - 66.22%; Q2 2015 - 73.56%; Q3 2015 - 65.73%; Q4 2015 - 60.37%; Q1 2016 - 61.43%; Q2 2016- 62.21%, and Q3 2016-63.88%

Hon. Jan R. Jurden Hon. David B. McBride Hon. Peter C. Schwartzkopf June 30, 2017 Page 3 of 8

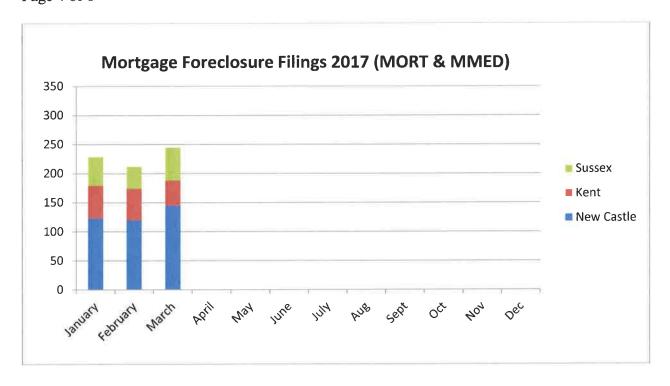
The below chart demonstrates the number of mediation eligible filings per quarter since 2012.



The following chart demonstrates the number of foreclosures filed in each county from January 1, 2016 through March 31, 2017.<sup>3</sup> New Castle County remains the highest while Kent County and Sussex County have approximately the same number of filings.

<sup>&</sup>lt;sup>3</sup> These numbers include MORT (not eligible for mediation) foreclosure actions as well as MMED (mediation-eligible) foreclosure actions.

Hon. Jan R. Jurden Hon. David B. McBride Hon. Peter C. Schwartzkopf June 30, 2017 Page 4 of 8



#### 3. Mediation Conferences and Participation Data

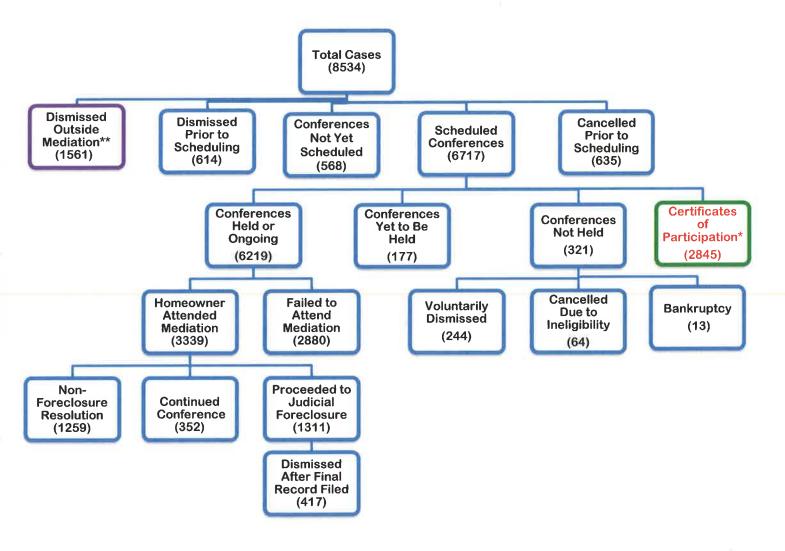
Under the Mediation Program, the Department of Justice administers and oversees conciliation-style mediations for each case in which the homeowner has been served with process. We are able to accommodate up to 120 cases per conference day in each county, with each lender's counsel holding up to 45 conferences per day. New Castle County averages 91 mediations scheduled per conference day, Kent averages 71 mediations and Sussex averages 47 per conference day. There are two conference days per month in New Castle County and one conference day per month in each of the other two counties. The two law firms with the heaviest volume have been sending two attorneys to conference days when there are a large number of conferences scheduled for those firms. With the additional attorneys, we do not expect the need to add any additional mediation days at this time.

During the First Quarter of 2017, 521 Mediation Scheduling Notices were filed with the Superior Court, and 243 Certificates of Participation were also filed during this Quarter. Overall, the Mediation Program has a 53.69% participation rate. Of those Delaware homeowners who elect to actively participate in the Mediation Program, 60.74% have either achieved a non-foreclosure resolution or remain in mediation and continue loss mitigation negotiations with their

<sup>&</sup>lt;sup>4</sup> Average of mediations scheduled per day for the months of January 2017 through June 2017.

Hon. Jan R. Jurden Hon. David B. McBride Hon. Peter C. Schwartzkopf June 30, 2017 Page 5 of 8

lender/servicer.<sup>5</sup> The remaining 39.26% have resumed court proceedings due to unemployment, severe delinquency, failure to participate in the Mediation Program, failure to reach an agreement on the terms of the loss mitigation offered by the lender/servicer, and/or a failure to work with a housing counselor. The high success rate of the Mediation Program thus far owes a great deal to the support of knowledgeable HUD-approved housing counselors. The participation data provides a snapshot of the cases in the Mediation Program through March 31, 2017.



<sup>&</sup>lt;sup>5</sup> "Successful mediation" is defined as any conference where the homeowner achieves a non-foreclosure resolution to avoid a Sheriff's Sale of the property, or where the parties remain engaged in negotiations and the homeowner is granted a subsequent mediation conference date.

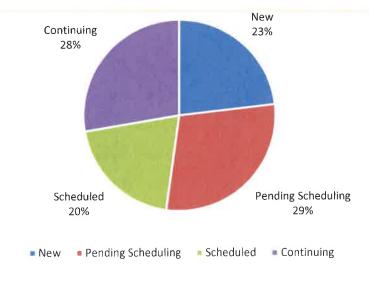
Hon. Jan R. Jurden Hon. David B. McBride Hon. Peter C. Schwartzkopf June 30, 2017 Page 6 of 8

Our program participation overview chart captures those matters that were dismissed or cancelled prior to mediation and those that were dismissed or cancelled following the scheduling of mediation. Those cases that achieve a non-foreclosure resolution and those that remain in mediation are separated. Additionally, we have detailed those cases which have been dismissed outside of mediation.<sup>6</sup>

For those 2,880 homeowners who failed to participate in the Mediation Program, our data indicate that they often have vacated their homes prior to the foreclosure case being filed in the Superior Court. Therefore, they may not receive the information about the Mediation Program which is sent by the Department of Justice. Further, they would not be eligible for mediation if they no longer occupy the home.

1,366 cases are currently in the mediation pipeline awaiting scheduling, have an upcoming mediation conference, or are continuing in the mediation program.

# **Current Mortgage Mediation Cases**



<sup>&</sup>lt;sup>6</sup> Cases dismissed outside of mediation are any cases dismissed without a mediation conference being held, including those matters where a defendant failed to appear for mediation, the matter was cancelled as non-mediation eligible, and those cases were subsequently dismissed.

Hon. Jan R. Jurden Hon. David B. McBride Hon. Peter C. Schwartzkopf June 30, 2017 Page 7 of 8

### 4. Delinquency Rates and Foreclosure Filings

We continue to see high delinquency rates and foreclosure starts in Delaware.<sup>7</sup> The substantial increase in MMED filings beginning in the first quarter 2016 shows that the banks still have a large shadow inventory and also illustrates that lenders/servicers are participating in the Mediation Program. Delaware reports a 90+ Day Delinquency Rate of 1.74%, a foreclosure inventory of 1.98%, and total foreclosure starts of 0.45%.<sup>8</sup> While the seriously delinquent rate has continued to drop, Delaware continues to rank high among other states in delinquency measures (10th in percent of loans in foreclosure, 4th in foreclosure starts, and 10th in 90+ days delinquent).

#### 5. Going Forward

The threat of losing one's home remains a painful reality for many Delawareans. As the number of foreclosure filings has increased, the Mediation Program has demonstrated a high rate of success at avoiding foreclosure for homeowners who work with a HUD-approved housing counselor and actively participate in their mediation conferences. It is clear from the most recent quarterly numbers that the number of foreclosure filings in Delaware, and accordingly the need for the program, remains and is projected to remain high for the foreseeable future. The recent quarterly numbers indicate that a majority of the lenders/servicers have resumed filing foreclosure actions. We anticipate this trend will continue in light of the current backlog.

This spring, the General Assembly passed House Bill 76 extending the Office of Foreclosure Prevention and the Automatic Residential Foreclosure Mediation Program for an additional two years. The bill is currently awaiting action by the Governor. Extension of both of these programs will allow more Delaware homeowners to receive education and assistance throughout the foreclosure process.

The Department of Justice's Office of Foreclosure Prevention and Financial Education (the "OFP") has been an important complement to the Mediation Program through its community outreach and education seminars, servicer events, and the day-to-day assistance provided to homeowners via the foreclosure hotline. OFP will continue hosting outreach and education events throughout the State where homeowners are given resources and information to assist them in navigating the foreclosure process and avoiding unnecessary sheriff's sales. The OFP's work has served many Delaware homeowners who face this difficult life event and, in many cases, helped to prevent the filing of foreclosure actions against these homeowners.

The Department of Justice is ready to meet the continuing demands from high foreclosure volumes and participation in the Mediation Program. When foreclosure cases are filed and served,

<sup>&</sup>lt;sup>7</sup> Mortgage Bankers Association, National Mortgage Delinquency Survey, 1st Quarter 2017 (May 16, 2017).

<sup>&</sup>lt;sup>8</sup> Id. at 13.

Hon. Jan R. Jurden Hon. David B. McBride Hon. Peter C. Schwartzkopf June 30, 2017 Page 8 of 8

homeowners are promptly scheduled for mediation dates throughout the State, and borrowers have the opportunity to have a meaningful conversation with their lender/servicer before the judicial foreclosure proceeds. Increasing participation and success rates of the Mediation Program will save many more Delaware homeowners from unnecessary foreclosures, increase the stability of our neighborhoods, and improve the housing market in Delaware.

Sincerely

Matthew F. Lintner, Director

Fraud and Consumer Protection Division

Delaware Department of Justice

cc: Hon. John C. Carney, Jr.

Hon. Thomas R. Carper

Hon. Christopher A. Coons

Hon. Lisa Blunt Rochester

Sec. Anas Ben Addi